

Application Layer Functionality and Protocols-Layer 7



Network Architecture – Chapter 3

Cisco Networking Academy® Mind Wide Open®

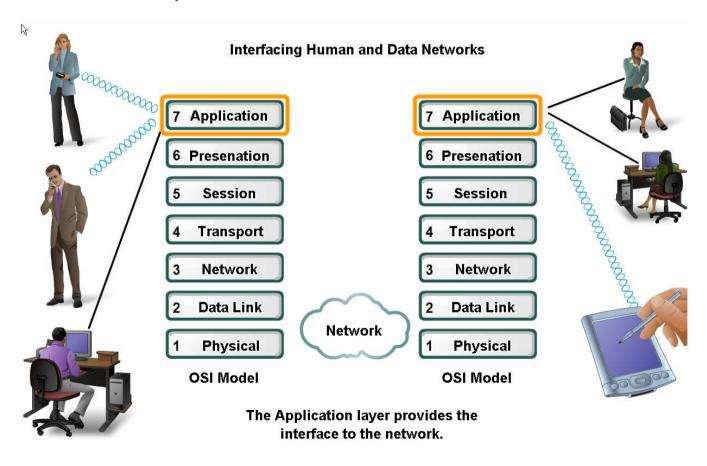


Objectives

- Define the application layer as the source and destination of data for communication across networks.
- Explain the role of protocols in supporting communication between server and client processes.
- Describe the features, operation, and use of well-known TCP/IP application layer services (HTTP, DNS, SMTP).

Applications – The Interface Between Human and Data Networks

 Applications provide the means for generating and receiving data that can be transported on the network

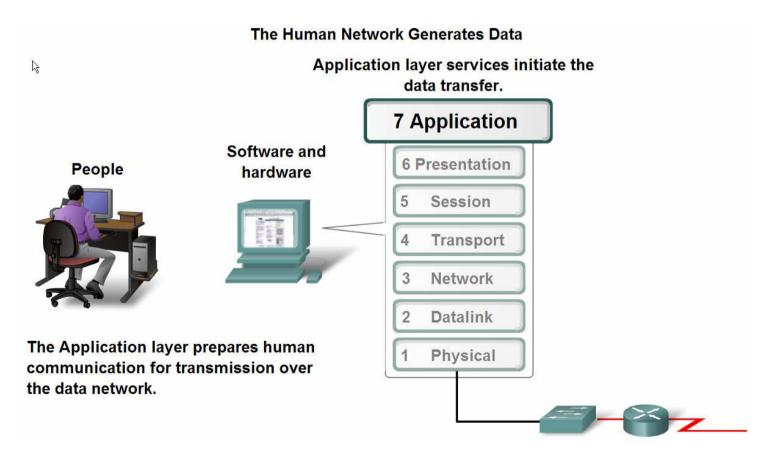


• Most of us experience the Internet through the World Wide Web, e-mail services, and file-sharing programs. These applications, and many others, provide the <u>human interface to the underlying network</u>, enabling us to send and receive information.



Applications – The Interface Between Human and Data Networks

Application layer is the layer that provides the **interface** between the <u>applications</u> we use to communicate and the <u>underlying network</u> over which our messages are transmitted.



Cisco Networking Academy

Applications – The Interface Between Human and Data Networks

R	OSI Model		TCP/IP Model	
7.	Application			Domain Name System
6.	Presentation	Application Layers	Application	Hypertext Transfer Protocol
5.	Session			
4.	Transport	Data Flow Layers	Transport	Simple Mail Transfer Protocol
3.	Network		Internet	Post Office Protocol
			Network	
2.	Data Link	Layers	Network	Dynamic Host

TCP/IP Application layer protocols

- These protocols specify the <u>format</u> and <u>control information</u> necessary for many of the common Internet communication functions. Among these TCP/IP protocols are:
- Domain Name Service Protocol (DNS) is used to resolve Internet names to IP addresses.
- Hypertext Transfer Protocol (HTTP) is used to transfer files that make up the Web pages of the World Wide Web.
- Simple Mail Transfer Protocol (SMTP) is used for the transfer of mail messages and attachments.
- Telnet, a terminal emulation protocol, is used to provide remote access to servers and networking devices. (SSH)
- File Transfer Protocol (FTP) is used for interactive file transfer between systems.



- Domain Name System (DNS) TCP/UDP Port 53
- Hypertext Transfer Protocol (HTTP) TCP Port 80
- Simple Mail Transfer Protocol (SMTP) TCP Port 25
- Post Office Protocol (POP) TCP Port 110
- Telnet TCP Port 23
- Dynamic Host Configuration Protocol UDP Ports 67 and 68
- File Transfer Protocol (FTP) TCP Ports 20 and 21



The functions associated with the <u>Application layer</u> <u>protocols</u> enable our human network to interface with the underlying data network.

Cisco Networking Academy

• Within the <u>Application layer</u>, there are *two forms* of software programs or processes that provide access to the network: **applications and services**.

Cisco Networking Academy

1- Network-Aware Applications

• Applications are the software programs used by people to communicate over the network. Some enduser applications are network-aware, meaning that they implement the Application layer protocols and are able to communicate directly with the lower layers of the protocol stack. E-mail clients and web browsers are examples of these types of applications.



2- Application layer **Services**

Other programs may need the <u>assistance</u> of *Application layer services* to use network resources, like file transfer or network printer. These services are the programs that interface with the network and prepare the data for transfer.

Different types of data - whether it is text, graphics, or video - require *different network services* to ensure that it is properly prepared for processing by the functions occurring at the lower layers of OSI model.



التأكيد على استخدام Protocols

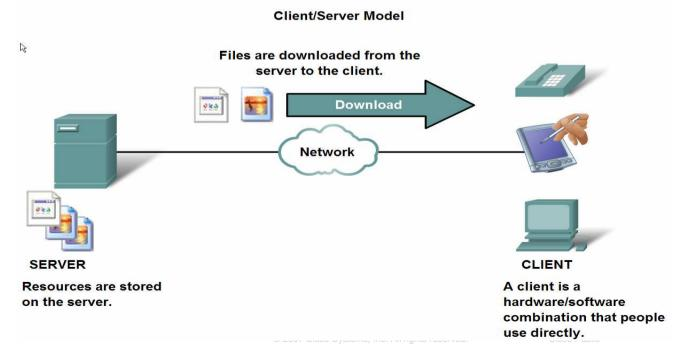
• Each application or network service uses protocols which define the **standards and data formats** to be used. Without protocols, the data network would not have a common way to format and direct data.



- The Application layer relies on the functions of the lower layers in order to complete the communication process. Within the Application layer, protocols specify:
- 1- what messages are exchanged between the source and destination hosts,
- 2- the syntax of the control commands,
- 3- the type and format of the data being transmitted,
- 4- and the appropriate methods for error notification and recovery.

The Client/Server model

- the device <u>requesting</u> the information is called a **client** and
- the device <u>responding</u> to the request is called a **server**.
- Client and server processes are considered to be in the Application layer. Advantages?

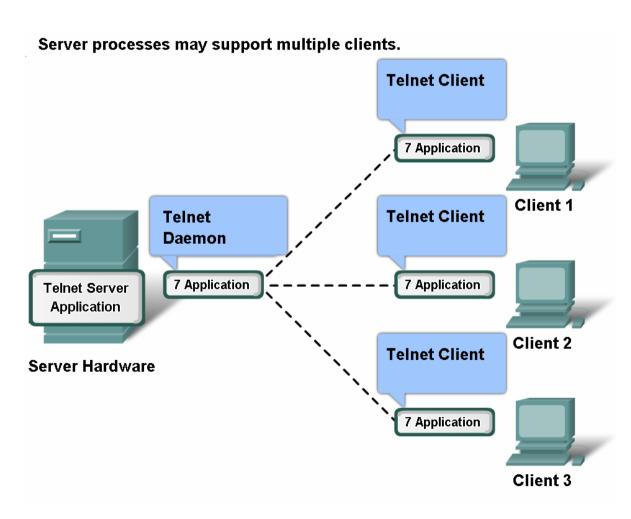




Servers

- In a client/server network, the server runs a service, or process, sometimes called a server daemon. Like most services, daemons typically run in the background and are not under an end user's direct control.
- Daemons are described as "listening" for a request from a client, because they are programmed to respond whenever the server receives a request for the service provided by the daemon.

• Additionally, servers typically have multiple clients requesting information at the same time. For example, a **Telnet** server may have many clients requesting connections to it. These individual client requests must be handled simultaneously and separately for the network to succeed. The Application layer processes and services rely on <u>support from lower layer</u> <u>functions</u> to successfully manage the multiple conversations.



The Peer-to-Peer Model

- Peer-to-peer networking involves two distinct forms:
- 1- peer-to-peer network design and
- 2- peer-to-peer applications (P2P).



Peer-to-Peer Network

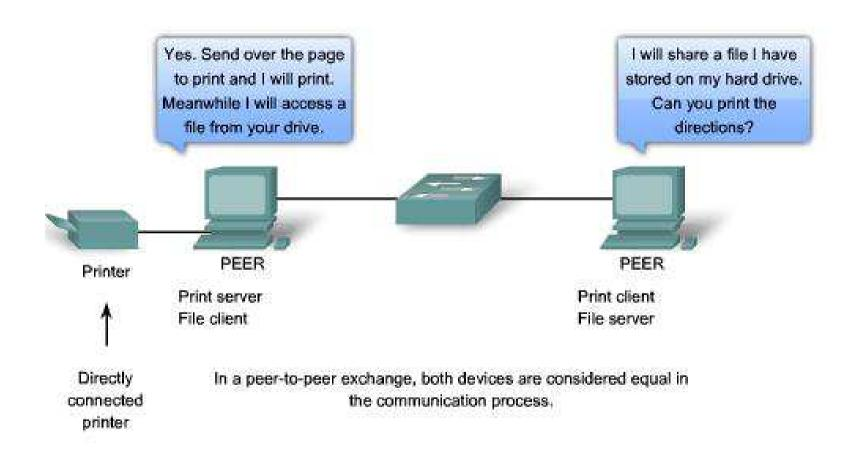
- two or more computers are connected via a network and can share resources (such as printers and files) without having a dedicated server. Every connected end device (known as a peer) can function as either a server or a client. One computer might assume the role of server for one transaction while simultaneously serving as a client for another. The roles of client and server are set on a per request basis.
- characteristics of peer-to-peer networks?

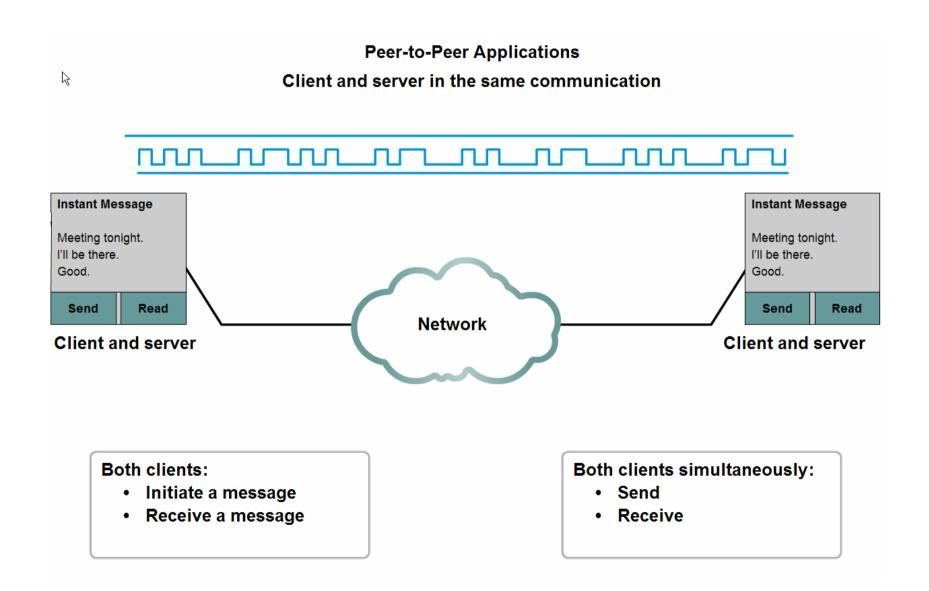
Cisco Networking Academy

Peer-to-Peer Applications properties

- allows a device to <u>act as both a client and a server</u> within the same communication.
- In this model, every client is a server and every server a client. Both can initiate a communication and are considered equal in the communication process. (can be used in client-server networks)

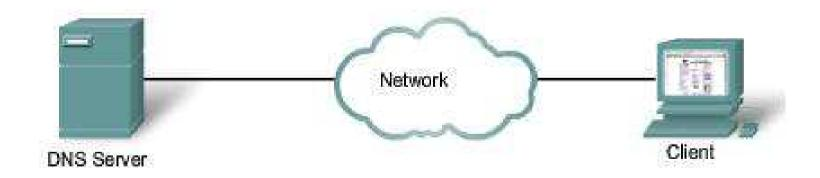
Peer-to-Peer Networking



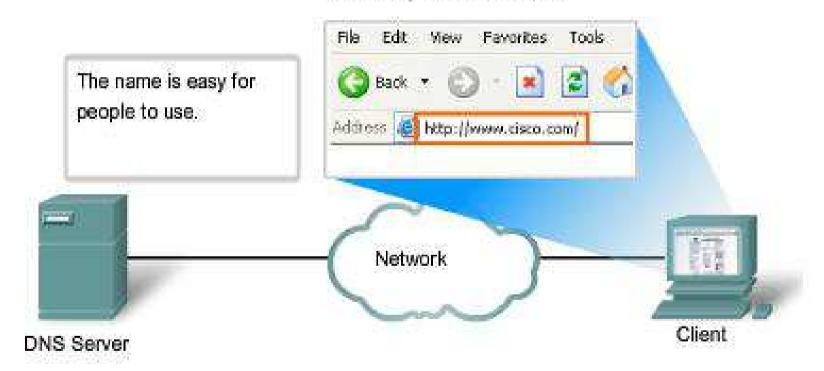


DNS Services and Protocol

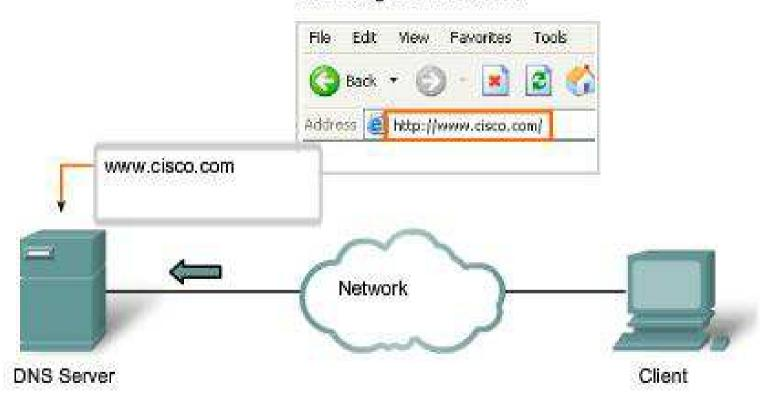
Resolving DNS Addresses

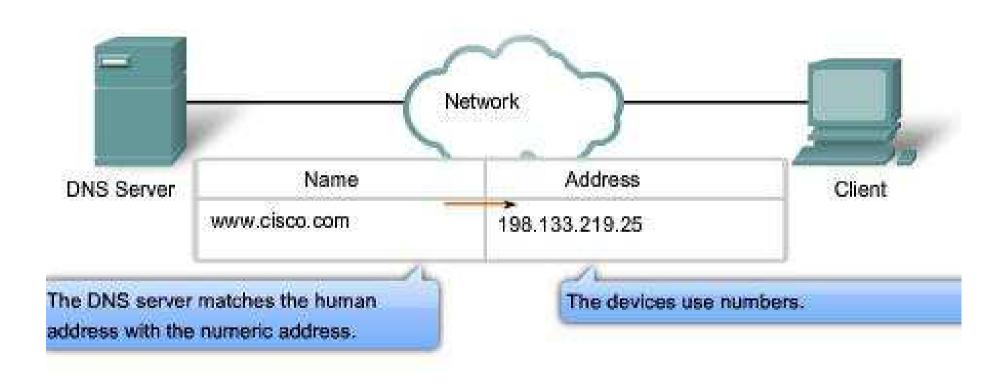


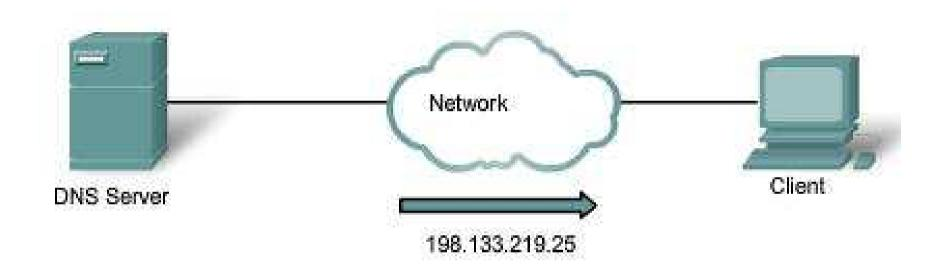
Resolving DNS Addresses



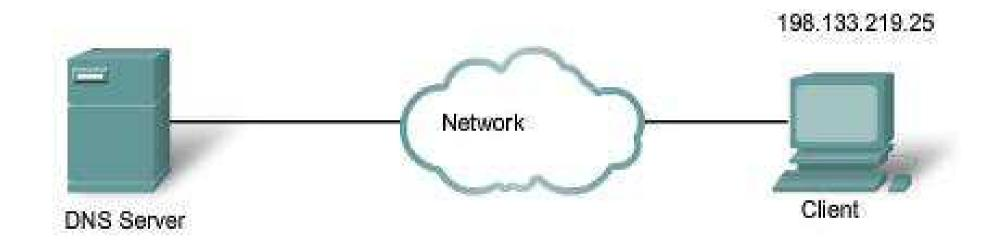
Resolving DNS Addresses







The number is returned back to the client for use in making requests of the server.

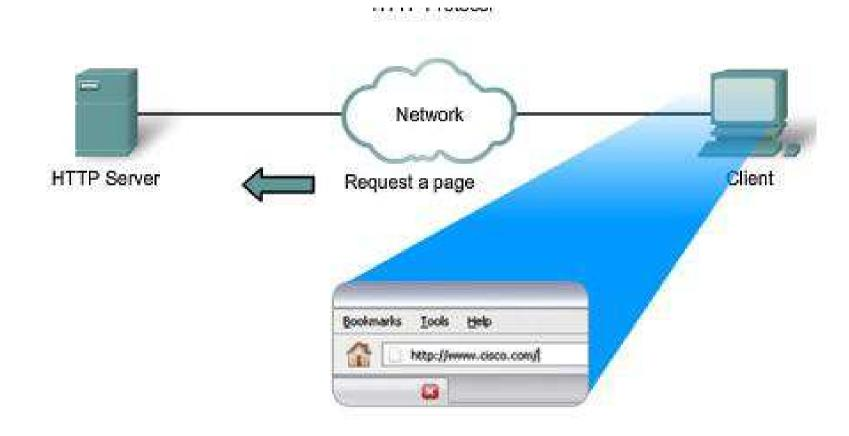


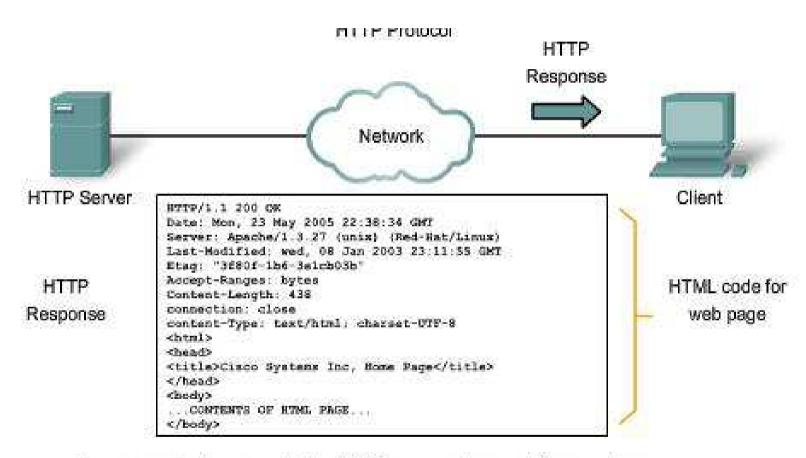
A human legible name is resolved to its numeric network device address by the DNS protocol.

WWW Service and HTTP Protocol

HTTP Protocol

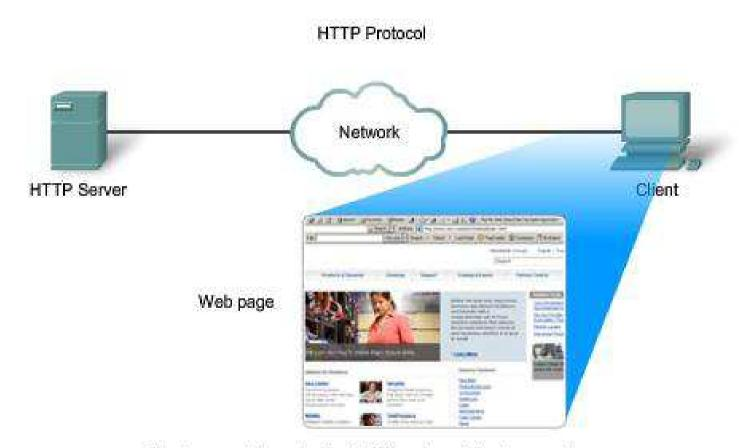






In response to the request, the HTTP server returns code for a web page.

WWW Service and HTTP Protocol



The browser interprets the HTML code and displays a web page.

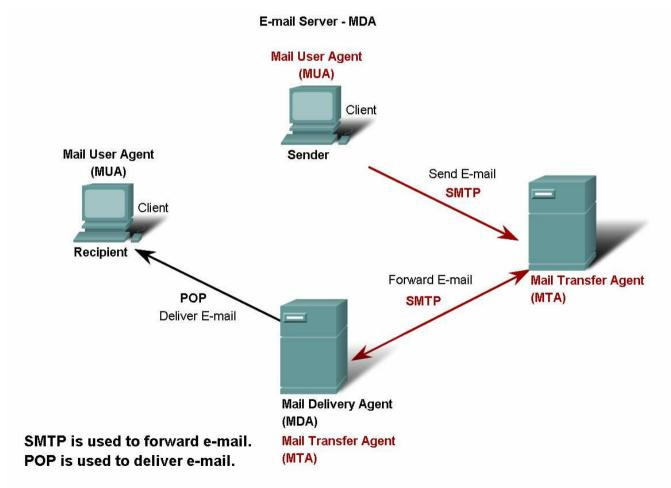
- When a web address (or URL) is typed into a web browser, the web browser establishes a connection to the web service running on the server using the HTTP protocol. URLs (or Uniform Resource Locator) and URIs (Uniform Resource Identifier) are the names most people associate with web addresses.
- Web browsers are the client applications our computers use to connect to the World Wide Web and access resources stored on a web server. As with most server processes, the web server runs as a background service and makes different types of files available.
- In order to access the content, web clients make connections to the server and request the desired resources. The server replies with the resources and, upon receipt, the browser interprets the data and presents it to the user.
- Browsers can interpret and present many data types, such as plain text or Hypertext Markup Language (HTML, the language in which web pages are constructed). Other types of data, however, may require another service or program, typically referred to as plug-ins or add-ons. To help the browser determine what type of file it is receiving, the server specifies what kind of data the file contains.

- To better understand how the web browser and web client interact, we can examine how a web page is opened in a browser. For this example, we will use the URL: http://www.cisco.com/web-server.htm.
- First, the browser interprets the three parts of the URL:
- 1. http (the protocol or scheme)
- 2. www.cisco.com (the server name)
- 3. web-server.htm (the specific file name requested).
- The browser then checks with a name server to convert www.cisco.com into a numeric address, which it uses to connect to the server. Using the HTTP protocol requirements, the browser sends a GET request to the server and asks for the file web-server.htm. The server in turn sends the HTML code for this web page to the browser. Finally, the browser deciphers the HTML code and formats the page for the browser window.

 For secure communication across the Internet, the HTTP Secure (HTTPS) protocol is used for accessing or posting web server information. HTTPS can use authentication and encryption to secure data as it travels between the client and server.

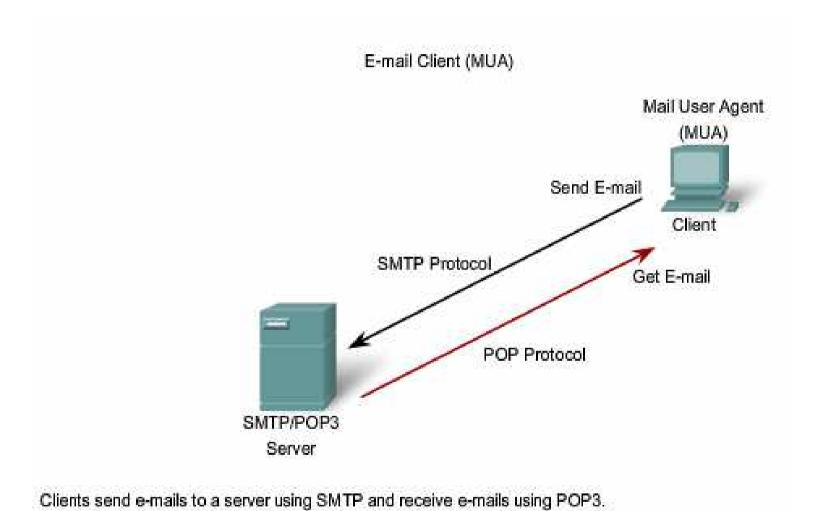
Cisco Networking Academy

E-mail Services and SMTP/POP Protocols



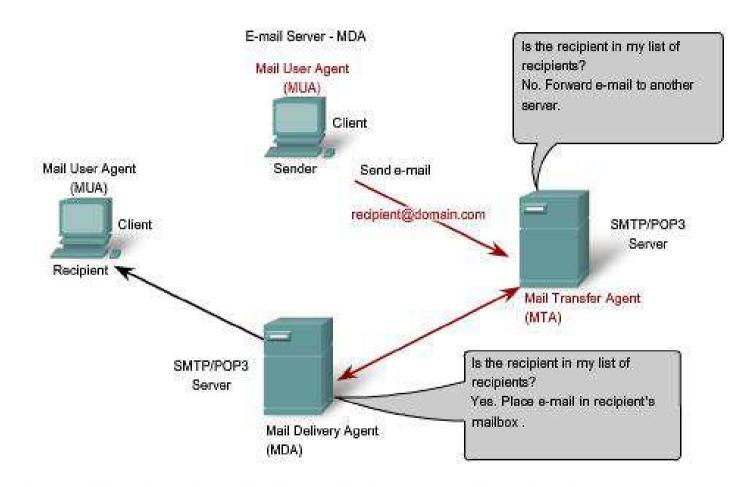
E-mail Services and SMTP/POP Protocols

- E-mail, the most popular network service. Yet to run on a computer or other end device, e-mail requires several applications and services. Two example Application layer protocols are Post Office Protocol (POP) and Simple Mail Transfer Protocol (SMTP). As with HTTP, these protocols define client/server processes.
- When people compose e-mail messages, they typically use an application called a Mail User Agent (MUA), or e-mail client. The MUA allows messages to be sent and places received messages into the client's mailbox, both of which are distinct processes.
- In order to receive e-mail messages from an e-mail server, the e-mail client can use POP. Sending e-mail from either a client or a server uses message formats and command strings defined by the SMTP protocol. Usually an e-mail client provides the functionality of both protocols within one application.



E-mail Server Processes - MTA and MDA

- The e-mail server operates two separate processes:
- Mail Transfer Agent (MTA)
- Mail Delivery Agent (MDA)
- The Mail Transfer Agent (MTA) process is used to forward e-mail. The MTA receives messages from the MUA or from another MTA on another e-mail server. Based on the message header, it determines how a message has to be forwarded to reach its destination. If the mail is addressed to a user whose mailbox is on the local server, the mail is passed to the MDA. If the mail is for a user not on the local server, the MTA routes the e-mail to the MTA on the appropriate server.



The Mail Delivery Agent process governs delivery of e-mail between servers and clients.

The Mail Delivery Agent (MDA) accepts a piece of e-mail from a Mail Transfer Agent (MTA) and performs the actual delivery. The MDA receives all the inbound mail from the MTA and places it into the appropriate users' mailboxes. The MDA can also resolve final delivery issues, such as virus scanning, spam filtering, and return-receipt handling.

Home Works

- File Transfer Protocol (FTP)
- The Dynamic Host Configuration Protocol (DHCP)
- The Server Message Block (SMB)

 A small home network has been installed to interconnect three computers together for gaming and file sharing. (Application Model?)

Chapter Quiz

- 1.Which three layers of the O S I model make up the Application Layer of the TCP/IP model? (Choose three.)
 - A.data link
 - B.network
 - C.transport
 - **D.session**
 - E.presentation
 - F.application

• 2.What protocol is used to transfer web pages from server to client?

A.HTML

B.SMTP

C.HTTP

D.SSH

E.Telnet

F.POP

 4.Which protocols use authentication and encryption to secure data traveling between the client and server? (Choose two.)

A.HTTP

B.DNS

C.HTTPS

D.SMTP

E.SSH



• 8.A network administrator is troubleshooting failed access to www.cisco.com. Typing the IP address of the web server into the browser successfully brings up the web page. What Application Layer protocol is responsible for the failure?

A.DHCP

B.DNS

C.CDP

D.HTTP

E.HTTPS

F.SSL

